

Rigger / Metal Formwork Erector Trade Test Mock Practical Test Paper

Disclaimer

No part of this material may be reproduced or transmitted in any form or any means without the written permission of the CIC. Whilst reasonable efforts have been made to ensure the accuracy of the information contained in this material, the CIC nevertheless would encourage readers to seek appropriate independent advice from their professional advisers where possible and readers should not treat or rely on this material as a substitute for such professional advice for taking any relevant actions.

Enquiries

Enquiries on this Material may be made to the Hong Kong Construction Industry Trade Testing

Centre at:

95, Yue Kwong Road Aberdeen Hong Kong

Tel: (852) 2100 9000

Fax: (852) 2100 9090

Email: enquiry@cic.hk

Website: www.cic.hk

© 2020 Construction Industry Council.

Trade Test Paper

Trade : Rigger / Metal Formwork Erector

Grade : Skilled Worker

Content: 1. According to the drawing 1, show the correct hand signals to (35 marks) crane operator for striking and erecting a metal formwork (W1&W2) and the subsidiary events.

- Strike and erect a metal formwork (W1&W2) and wall end screws.
- ii) Base on the wall thickness, select and make use the suitable PVC tubes.
- iii) Spay a coat of form oil on formwork surfaces.
- iv) Check the verticality of metal formwork. (the tolerance is 2mm in 1 meter)
- 2 According to the drawing 2, use a proper sling and hand (15 marks) signals to raise up or lower down a working platform to the designated level.
- 3 According to the drawing 3, use a proper sling and hand (35 marks) signal to install a precast slab
 - i) Erect and adjust the props
 - ii) Adjust the level of a precast slab 2300 x 2350mm. (the tolerance is 2mm in 1 meter)
 - iii) Erect and strike the external wall kicker.
 - iv) After the erection of precast slab and checked by the invigilator, strike all the false-works, props and put back to the store yard.

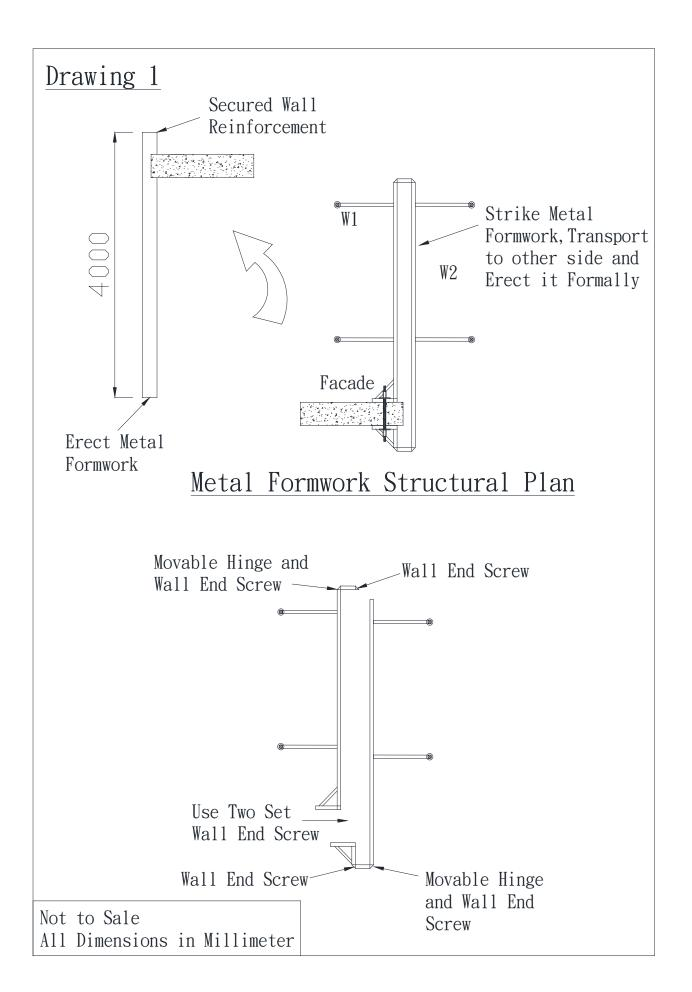
- 4 According to the drawing 4, use a proper sling and hand (15 marks) signals to complete the following tasks.
 - i) Erect a façade.
 - ii) Check the verticality of facade. (the tolerance is 2mm in 1 meter)
 - iii) After the erection of facade and checked by the invigilator, strike the facade and put it back to the store yard.

Test Target : Candidate should advise our instructor assistant how to perform the requirements for suiting his / her needs. Including the miner hoist the metal adjust the verticality of formwork by adjustable legs, take out and put back screws while raise up or lower down the working platform, the subsidiary events while install the precast slab, false-works and props.

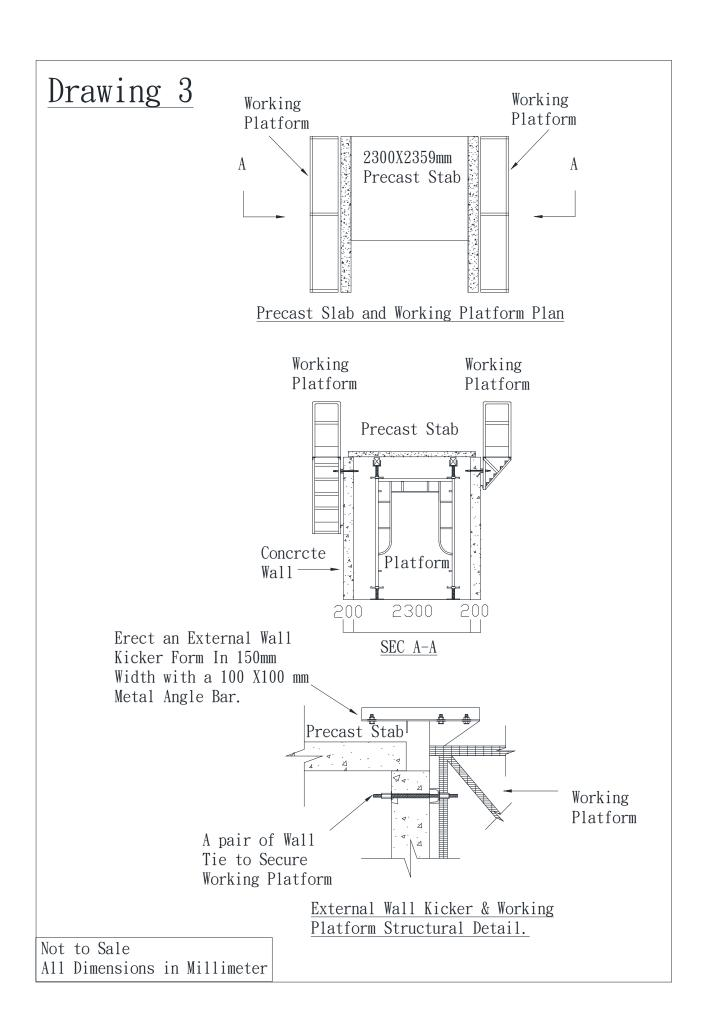
Duration : 3 Hours

Notes

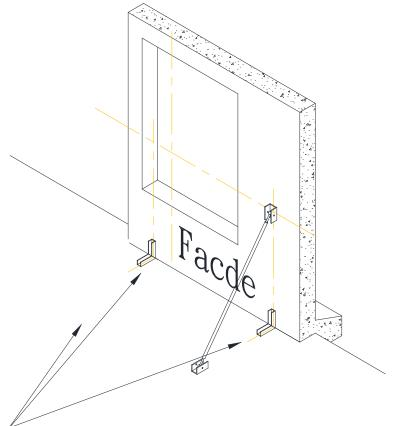
- : (1) Candidate should read the attached "Notes to Candidates "before commencement of work.
 - (2) Candidate will be marked as fail if he / she does not carry out safety precautions during the test.
 - (3) The test paper consists of 3 pages. Total mark is 100. Passing mark is 60.



Drawing 2 Working Platform Raise Up or Lower Down Concrete Wall Not to Sale All Dimensions in Millimeter



Drawing 4



Facade and L Shaped Racks

Not to Sale All Dimensions in Millimeter

Notes to Candidates:

- Candidates should read the test papers carefully and ask the invigilator for any queries.
- 2. Candidates should study the drawings and specifications attached to test papers, if any, before the test begins.
- 3. Candidates should carry out the test according to test papers, working drawings and specifications provided.
- Candidates shall bring their own safety shoes, other safety equipment will be provided by trade testing centre. Candidates must take all necessary safety precautions to ensure work safety.
- 5. All tools and materials required by the test will be provided by trade testing centre, candidates should check and ensure their adequacy and quality. Candidates shall use the tools and materials properly based on trade practice. All the tools must be returned to trade testing centre after the test. The candidates may ask the invigilator for any problems.
- 6. Candidates are required to handle and move the tools and materials for use in the test, and to carry out associated works.
- 7. Invigilator will take record photos periodically during the test.
- 8. Candidates are not allowed to take any photo or video with cameras or mobile phones.
- 9. Candidates are not allowed to use their mobile phones during the trade tests, except for emergency situation.
- 10. The marking scheme is based on the following criteria:
 - a) Understanding of drawing and specification

- b) Preparation works before commencement of test
- c) Working procedures
- d) Accuracy and quality of works
- e) Progress of works
- f) Proper handling and use of materials
- g) Proper use of tools and equipment
- h) Safety precautions
- i) Considerate of other trades
- j) Housekeeping after completion of test
- 11. All candidates must stop when time is up.
- 12. Candidates are required to return the test paper to invigilator after the test.
- 13. Offering bribe to invigilator is an offence in law and trade testing centre will report to the ICAC for any such case.

In the event that the candidate fails to take any necessary safety precautions and / or works in any dangerous situations, he / she will be assessed failed