# Adopting Multi-trade Integrated MEP (MiMEP) From the Government's Perspective

Mr. P. C. CHAN
Assistant Director (Building Services)



### RADITIONAL CONSTRUCTION SITE

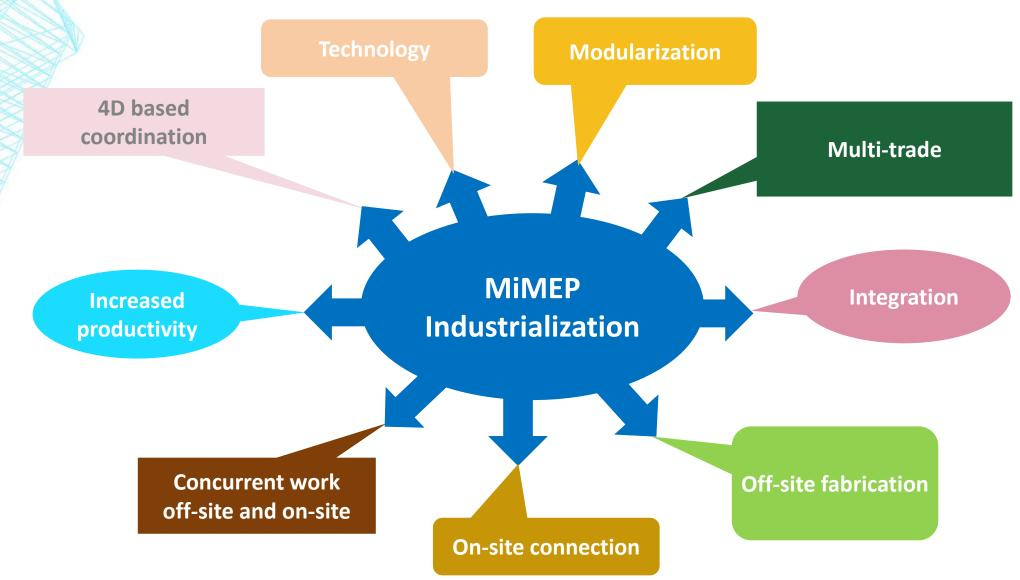
- Complicated process of coordination
  - Spatial
  - Pre-assembly
  - Material delivery
- Disharmonized sequence of works for different trades
- Many Installations within limited space
- Poor working environments
- Concerns of site safety
- Waste generation





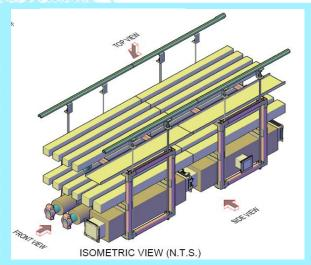


## EP INDUSTRIALIZATION



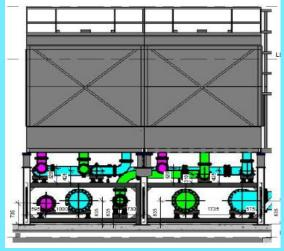


#### XAMPLES OF MIMEP VS CONVENTIONAL BS INSTALLATION



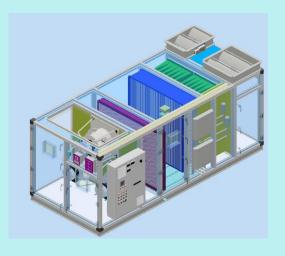
**Multi-trade Horizontal Module** 

- Suitable for building areas with standardized and regular room layout such as open plan office and service corridor
- Components include:
  - Electrical cabling system
  - > A/C Terminal box
  - > Air ductwork



Modular Condensing Pipework for Cooling Tower

- Suitable for all buildings with cooling tower installation
- Components include:
  - Condensing pipes and fittings
  - Valves
  - Vibration isolators



**Integrated Air-handling Unit** 

- Suitable for all buildings with AHU installation
- > Components include:
  - > AHU
  - LMCP & DDC Panel
  - Chilled water valve set



**Pump Room Module** 

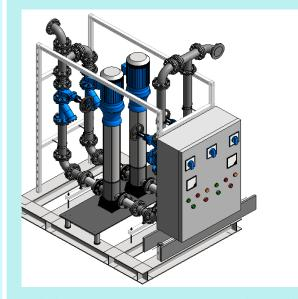
Pump modules are integrated with structural frameworks and water tanks

## XAMPLES OF MIMEP



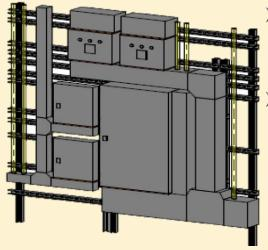
**Building Services Riser Module** 

- Suitable for multi-storey buildings
- Vertical ducts or pipes
- Can be safely installed horizontally in a factory
- Hoisting and delivery route are usually from top of the building
- Floor to floor fire barriers is required



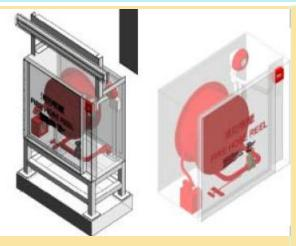
**Modular Pump Set with Control Panel** 

- Suitable for all electrical pump installations
- Fully assembled with control panels, instruments mounted on skids, valve cable termination



**Panelised Electrical Modules** 

- Suitable for electrical rooms with repetitive electrical configurations
- Components include:
  - **▶** MCCB/ MCB Boards
  - Power Quality Meter
  - > Trunkings & cables





**Hosereel Cabinet Module** 

- Repetitive design suitable for all buildings
- Components include:
  - Hosereel
  - > Alarm bell
  - Breakglass
  - Cabinet

# ENEFITS OF OFF-SITE CONSTRUCTION METHODS








## ENEFITS OF OFF-SITE CONSTRUCTION METHODS





**Environmental Pollution** 

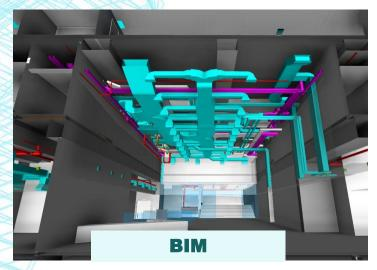
**Site Accidents** 

Construction

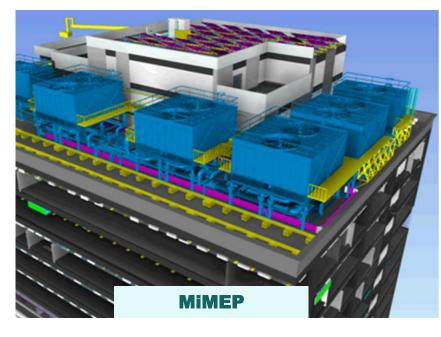
Waste

**Construction Period** 

#### NNOVATIVE TECHNOLOGIES TO FACILITATE MIMEP







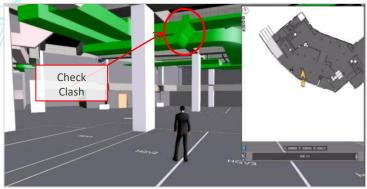


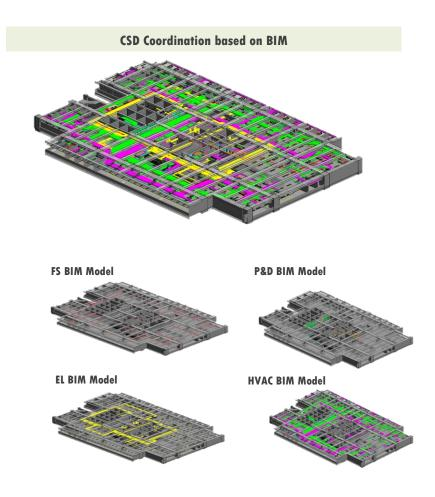


#### NNOVATIVE TECHNOLOGIES TO FACILITATE MIMEP

#### **Building Information Modelling (BIM) and Virtual Reality (AR)**







- Virtual reconstructions
- Support for large-scale integration
- > Spatial coordination
- Delivery route planning
- Optimization of module size
- Design for disassembly sequence
- Incorporation of maintenance requirements

#### NNOVATIVE TECHNOLOGIES TO FACILITATE MIMEP

Radio Frequency Identification(RFID)

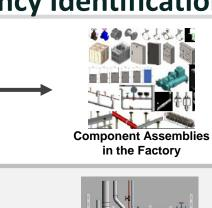


#### Stock Out:

To the Installation Location



#### Stock Check: Inspection & T&C



When the module inspection is completed



When components

assembly is completed

SCAN 2



**RFID Tagging for the** 

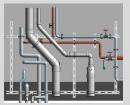
Module

**RFID Recording the Departure of Module from Factory** 



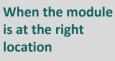
SCAN 3

SCAN 1

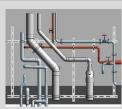


**Module Quality Inspections** 

**Module Distributions to** the Installation Location



SCAN 4



**Module Installation** 

When the module installation is completed



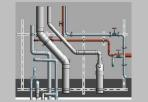
SCAN 5



The module

arrives onsite





When the module **T&C** is completed



T&C

### NNOVATIVE TECHNOLOGIES FOR FACILITY UPKEEP OF MIMEP

#### **Building Information Modelling and Augmented Reality**





- Digitization for building information modelling asset management (BIM-AM)
- Incorporate with tablet computer for extract of as-built information for AA&I works

## ECENT PROJECTS WITH MIMEP



**LYMP Basketball Ct** 



**LYMP Football Ct** 



**PHJPC** 



PB2



PB3A



PB3B

2019

2020



**West Kowloon Government Offices** 

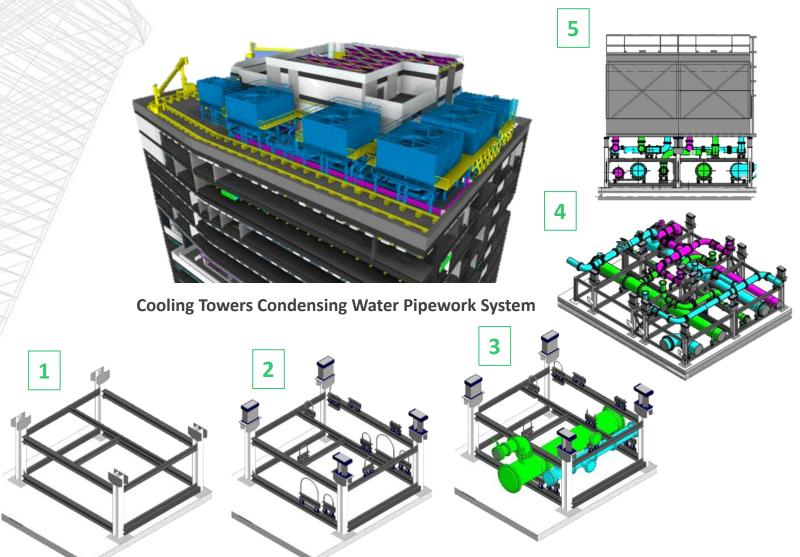


**Vehicle Examination Centre** 



**North Lantau Hospital Hong Kong Infection Control Centre** 

## COOLING TOWERS CONDENSING WATER PIPEWORK SYSTEM

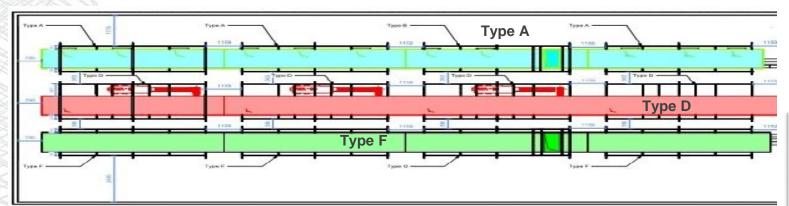


#### **Modules Installation**

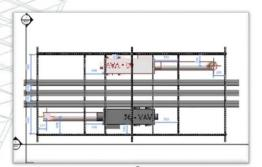
- 1. Manufacture steel frame modules
- 2. Install Pipe support & Springs
- Install first layer of pipework and accessories
- 4. Install second layer of pipework and accessories
- 5. Deliver and connect pipe modules

Shorten the installation period from 3 months to 1.5 months (corresponding to a reduction of around 450 man-days of site labor)

#### HORIZONTAL BS CEILING MODULES



3/F Training Workshop Plan View



**Design of Modules** 



**Off-site Prefabrication** 



**Ready For Installation** 

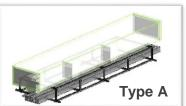


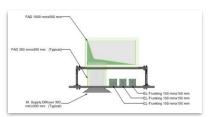
**Delivery On-site** 



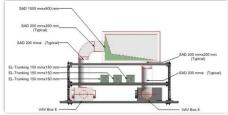
**Modular Components** 

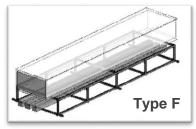
- 1. Electrical and ELV trunking
- 2. AC ductwork and VAV boxes

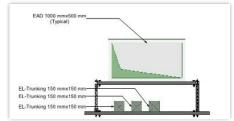












#### **INTEGRATED AHU MODULES**



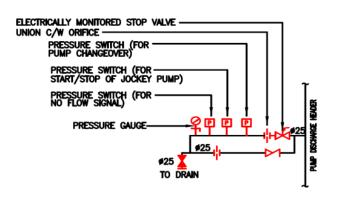
AHU Installation can be done concurrently with the builders work

Save installation time of complex piping and wiring connection

Shorten the installation period from 8 weeks to 4 weeks

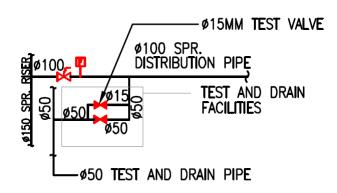
# Sprinkler System Pressure Switch Assembly, Test and Drain Facilities & Pipework





**Pressure Switch Assembly for Sprinkler System** 





FS Installation	Time required (Conventional)	Time required (MiMEP)
FS Pipework Installation	12 Weeks per floor	8 Week per floor
Pipe Painting	6 Weeks	1.5 Week
Pressure Switch Assembly	2 Week	4 days
Sprinkler Test and Drain Facilities	4 Weeks per floor	2.5 Weeks per floor

**Sprinkler Test and Drain Facilities** 

#### **PUMP ROOM MODULE**

Prefabrication of most components saves on site construction time

Shorten the installation time from 160 hours to 40 hours (corresponding to a reduction of around 15 man-days of site labours)



**Pump room modules in Pat Heung** 



**Pump Room Electrical Panels and Pump Modules** 



Installed Electrical System and Control Panel



**Installed Pump Modules** 



Birds-eye View Of Installed Pump Room



Architectural features of pump room modules

#### PLUMBING AND DRAINAGE MODULES

#### PD Modules manufacturing and installation

- 1. Soil & Waste Pipe
- 2. Flushing Water Supply Pipe
- 3. Vent Pipe
- 4. Fresh Water Supply Pipe

Shorten the installation period from 1200 hours to 300 hours (corresponding to a reduction of around 110 man-days of site labours)




**Module Manufactures in the Factory** 



Module Installations in the Factory



Module pre-installations in factory or on-site

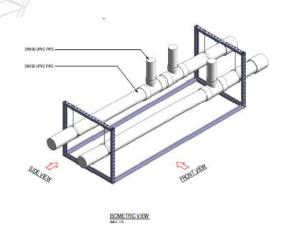


Actual Installed Modules and BIM Drawing of Drainage Module Installations for Pre-alignment

#### **UNDERGROUND DRAINAGE MODULES**

Quarantine unit row in back to back configuration & Dirty corridor arrangement

**Parallel Operation** of BS and builder works through use of flying factory, pre-casted trenches and prefabricated drainage pipe modules



Module Fabrication Drawing from CSD



Prefabricated Drainage pipe modules to be installed



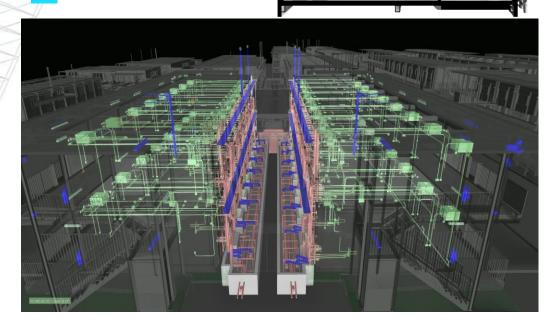
Installed drainage pipe modules installed in precasted trench

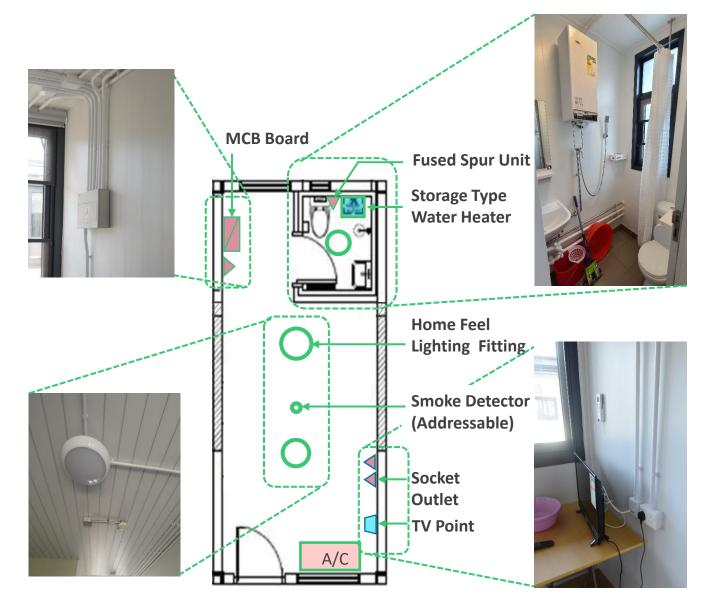


Trench and drainage pipes located at dirty zone connected to each unit

#### MIC UNITS WITH PRE-INSTALLED BS EQUIPMENT







#### **MULTI-TRADE HORIZONTAL CEILING MODULES**

#### Module components

- 1. Electrical and ELV trunking
- 2. Medical Gas Pipes
- 3. Air Ducts



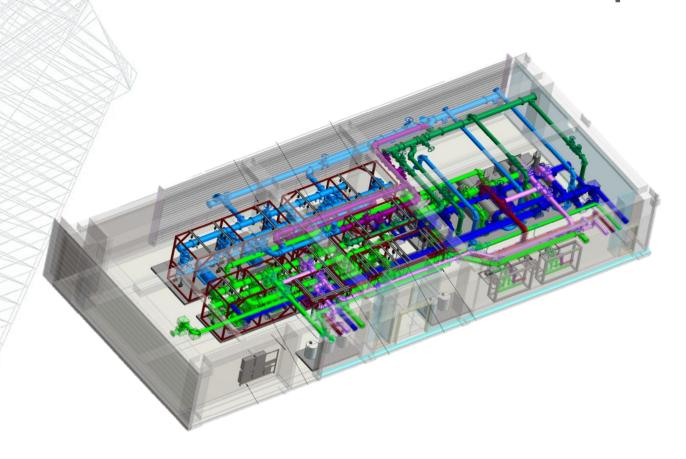
MiMEP modules are installed with transparent ceiling panels in wards

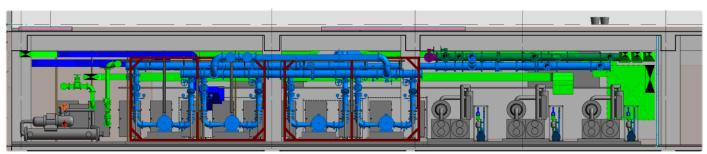




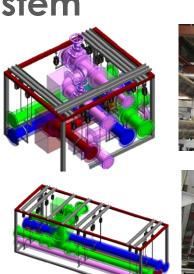
ELV trunking for
User is allocated at
the bottommost
part of MiMEP
module which can
be easily accessible
by User's
contractor for
wiring work at later
stage

#### Chilled Water Plant Pipework System

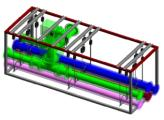




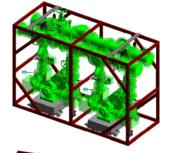
Chilled Water Plant Pipework System



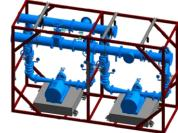








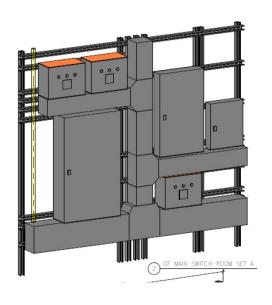







**Pipework Modules** 

#### **Panelised Electrical Modules**







Panelised Electrical Modules in Main Switch Room

#### **Modular Components**

- 1. MCCB/ MCB Boards
- 2. Power Quality Meter Panels
- 3. Trunkings & Tee Fittings
- 4. Cables

## EEDBACK FROM THE STAKEHOLDERS

Shorten the Construction Period



BS and builder works can be done in parallel

**Cost Savings** 



- Contract preliminaries reduced due to shortened programme
- Scale of economy by standardization
- Optimisation of modular size

Improve Health and Safety



- Risks relate to working at height can reduced
- Factories contribute to a cleaner, safer environment

**Enhance Quality Control** 



Procedures can be carried out in a controlled factory environment

## EEDBACK FROM THE STAKEHOLDERS

**Predictable Progress** 



Progress less dependent to weather conditions

Productivity



 Assembly of MiMEP is faster in a control factory environment and leads to manpower and time saving

Sustainability



Less construction waste is generated as less rectification work

**Revolutionary Coordination** 



 Programme, spatial, pre-assembly, delivery, assembly, module interconnection, construction sequence, digitizing ITC, asset M&M coordination

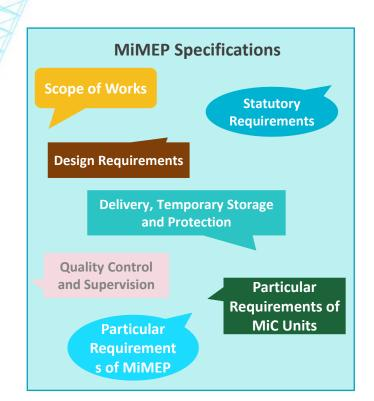
Integrated Use of BIM & MiMEP

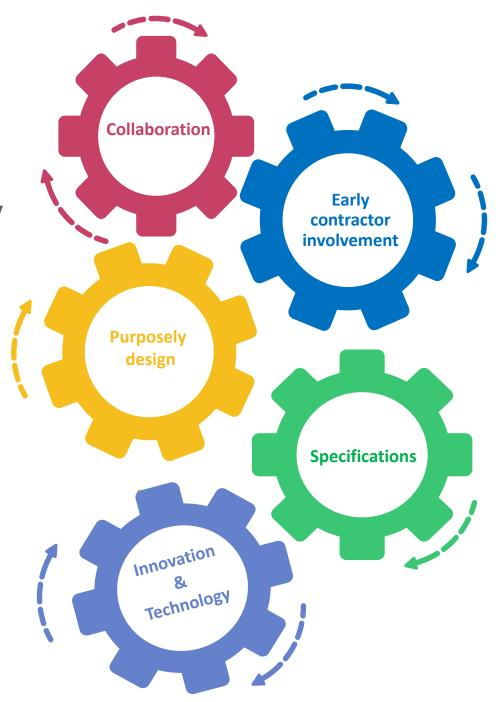


Digitization, technology, embedding RFID, smart safety

## WIDER ADOPTION OF MIMEP

- Collaborations with the stakeholders
- Early contractor involvement
- Design for offsite fabrication, delivery and plug n play
- Guidelines and specifications for implementation
- Application of innovation and technology





## CHALLENGES AHEAD...

- Off-site pre-fabrication yard with quality assurance scheme
- Sustainability for long-term investment
- One-for-all: Standardization of module frame design
- Capacity building: Regular training to ensure sufficient expertise
- Platform to share relevant experience and knowledge to new players
- Sufficiency of supply chain for MiMEP
- Close coordination between M&E Contractor and Main Contractor on-site logistic
- Partnering approach








## IMEP NURTURING AND BLOOMING



Adoption at project basis







Standards & Guidelines



Adoption as Practice

Nurturing and blooming process

# Way FORWARD

- Simultaneous in-factory and on-site work
- Precise 4D coordination with BIM.
- Easier and quicker MiMEP installation
- Less workers working onsite, less time spent working at height
- Safer and cleaner construction sites
- Consistent, quality-controlled process
- Planned work more efficiently with better logistic coordination
- Factory controlled quality
- ➤ Maintenance Friendly
- > Enhanced asset management





## **THANK YOU**

